
MODERN STEEL TO Collection



America's Favorite Garage Doors®



MODERN STEEL™ collection

Modern Steel™ Collection
garage doors complement
contemporary and mid-century
modern home styles.

Doors are available with or without windows and with or without grooves in the panels. All are available in multiple paint and Ultra-Grain® finishes to create the perfect look for your home.





AVAILABLE WITH








QUIETER

Dense insulation reduces noise by up to 16 decibels



Enhanced strength resists everyday wear and tear

MODEL AVAILABILITY



DOOR DESIGNS			3-LA			2-LAYER	1-LAYER
Door design examples shown at 9' wide × 8' high Available window options listed below model number (See back cover for examples of window options)		2" Polyurethane	1-3/8" Polyurethane	2" Bonded Polystyrene	1-3/8" Bonded Polystyrene	1-5/16" Polystyrene	Non-Insulated
		18.4 R-value	12.9 R-value	9.0 R-value	6.5 R-value	6.3 R-value	
MODERN FLUSH							
		9202	9132	4302	4132		
		Contemporary	Contemporary	Contemporary	Contemporary		
Solid Window Sections	Woodgrain	Windows	Windows	Windows	Windows		
MODERN FLUSH						eights	
		9201	9131	4301	4051	T42F	T40F
		9201	9131	4301	4031	(24 Gauge Steel)	(24 Gauge Steel)
		Contemporary and Decorative	Contemporary and Decorative	Contemporary and Decorative	Decorative	Decorative	Decorative
Solid Window Sections	Woodgrain	Windows	Windows	Windows	Windows	Windows	Windows
MODERN FLUSH Door constructed using 24" and 21" section heights							
		2					
		9208	9138	4308	4138		
		Contemporary	Contemporary	Contemporary	Contemporary		
Solid Contemporary Windows	Stucco*	Windows	Windows	Windows	Windows		
MODERN GROOVED				nstructed using 24",		heights	
		2					
		9205		4305			
		Contemporary		Contemporary			
Solid Window Sections	Stucco*	Windows		Windows			
MODERN GROOVED Door constructed using 24" and 21" section heights							
		2					
		9209	9139	4309			
		Contemporary	Contemporary	Contemporary			
Solid Contemporary Windows	Stucco*	Windows	Windows	Windows			
COLOR Standard Glacier Almo	nd Desert	Sandtone Bronze	Chocolate Brown	Hunter Green Gray	Charcoal Black	Ultra-Grain® Ultra-Grain® Cypress Medium Cherry	Ultra-Grain® Ultra-Grain® Cypress Walnut Slate
9202, 9205,						Medium Cherry	Walnut Slate
9208, 9209				_			•
9201 • • • • 9132, 9138,			• •				
9139	•			•			
9131							
4302, 4305, 4308, 4309				•			
4301							
4132	•						
4051			•				
4138	•						
T42F, T40F Calculated dear section P, value in in secondar			formation about color a				

Calculated door section R-value is in accordance with DASMA TDS-163. For more information about color options see page 4. Models with Ultra-Grain® and Black paint options are 25 gauge steel.
*Exterior steel surface on an Ultra-Grain® painted door has a woodgrain texture on Modern Steel™ Collection doors.

STANDARD COLORS



- Exterior steel on standard color flush doors will have either a stucco or woodgrain texture depending upon model chosen (see chart on page 3 for details). Grooved doors have a stucco texture.
- Doors can be painted to match the home's exterior using a high-quality latex exterior paint. Do not use oil-based paint.
- *Popular in select markets, Glacier White is a brighter white. Due to the printing process, colors may vary. See your Clopay Dealer for color samples. Black is available at an additional charge

Not all colors available on all models. See previous page for complete color availability.

ULTRA-GRAIN® PAINT OPTION









Cypress Medium Finish Cherry Finish Walnut Finish

Cypress

Cypress Slate Finish

- Painted steel surface simulates a stained door without the need of staining and the ongoing maintenance of wood.
- Woodgrain runs horizontal for an authentic, natural look.
- Available in Cypress Medium, Cherry, Walnut or Slate finishes that complement Clopay Entry Doors, shutters and other exterior stained wood products.
- Exterior steel surface on all Modern Steel™ Collection Ultra-Grain® painted doors have a woodgrain texture to create a more natural appearance.
- Window frames, grilles and inserts are a solid color to coordinate with the Ultra-Grain® patterns.

Due to the printing process, colors may vary. Not all colors available on all models. See previous page for complete color availability.

CUSTOM PAINT OPTION



Color Blast® offers more than 1,500 Sherwin-Williams® color options to complement your home. This durable two-part paint system has been thoroughly tested and is backed by a five-year warranty.

ADDITIONAL FEATURES

- Tongue-and-groove section joints help seal out wind, rain and snow.
- Replaceable vinyl bottom weatherseal in a rust-resistant aluminum retainer helps seal out the elements.
- Patented Safe-T-Bracket® helps prevent serious injury that could occur if the bottom bracket were removed with the garage door closed and under tension.
- Color-matched exterior step plate/lift handles are durable and allow for safe opening and closing of your door.
- 2" thick polystyrene doors and all Intellicore® doors comply with 2015 IECC air infiltration requirement of 0.40 cfm/ft² or less (IECC, Section C402.5.2).
- See your Clopay Dealer for WINDCODE® door availability. For additional information about how to care for and maintain your door, visit: clopaydoor.com/residential/support

HEAVY-DUTY HARDWARE



2" thick polystyrene doors and all Intellicore® doors come standard with 10-ball nylon rollers and heavy-duty 14 gauge steel hinges.

WARRANTIES









RUST-PREVENTION SYSTEM



Steel skins are protected through a tough, layered coating system, including a hot-dipped galvanized layer, a protective metal oxide pretreatment and a baked-on primer and top coat.

GREATER ENERGY EFFICIENCY




Thermal break* separates the interior from the exterior skin to improve energy efficiency and comfort.

*Thermal break is not present on 4051, 2-layer and 1-layer models.

A FOCUS ON ALC

Clopay is committed to designing, manufacturing and distributing garage doors that enhance the beauty, safety and value of your home while minimizing the impact on the environment.

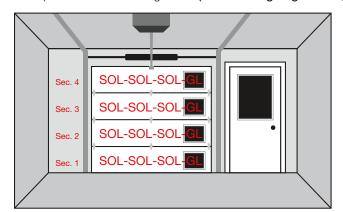
The Modern Steel™ Collection helps conserve natural resources by providing a durable, reliable, low-maintenance door. Steel doors and hardware are impervious to moisture and will not rot, warp or crack, and the steel used in Clopay's doors is made from over 75% recycled content. All Clopay doors are made in the U.S., minimizing shipping, damage and handling. For more details on Clopay's green practices, visit our website at *clopaydoor.com/green*



CONTEMPORARY WINDOW ORIENTATION

When ordering contemporary window configurations please reference the examples provided to describe your desired window positions. **Note: Window configurations are described from inside the garage looking out.**

Example: Windows down right side (from inside garage looking out)



View from Inside Garage



View from Outside Garage

POPULAR CONTEMPORARY WINDOW CONFIGURATIONS

The windows shown below apply to Models 9208, 9209, 9138, 9139, 4308, 4309 and 4138. These doors utilize 24" and 21" section heights, allowing for the window options shown.

Contemporary window configurations are available in many design options, including windows in each section and down one side, short and long windows or windows in all sections. For doors with multiple window sections, the window locations must be the same in every section.

The images below are illustrated from outside the garage. Important Note: The ordering codes listed below are from the inside of the garage looking out, as explained on the previous page. See your Clopay dealer for more details.

The illustrations shown below show window (glazed) and/or no window (solid) locations.

SOL=Solid (no window) location GL=Glazed (window) location

Sections are numbered from the floor up to the top of the door.

For doors with glazing (windows) in the sections, all glass will be tempered.

Glazing options include:





Obscure






Narrow Reed

Frosted

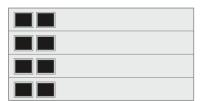
LONG WINDOW CONFIGURATIONS

Other glass types and custom glass are available. See your Clopay Dealer for details.

SHORT WINDOW CONFIGURATIONS




SOL-SOL-SOL-GL Sections: 1, 2, 3, 4



SOL-SOL-SOL-SOL-SOL-GL-GL Sections: 1, 2, 3, 4



Sections: 1, 2, 3, 4




SOL-SOL-SOL-GL Sections: 1, 2, 3, 4




GL-SOL-SOL-SOL Sections: 1, 2, 3, 4



GL-GL-SOL-SOL-SOL-SOL-SOL Sections: 1, 2, 3, 4




GL-SOL Sections: 1, 2, 3, 4



GL-SOL-SOL-SOL



GL-SOL-SOL-GL




GL-GL-SOL-SOL-SOL-GL-GL




GL-GL Sections: 3, 4



GL-GL-GL-GL




GL-GL-GL-GL Sections: 1, 2, 3, 4



GL-GL-GL-GL-GL-GL Sections: 1, 2, 3, 4



Sections: 1, 2, 3, 4



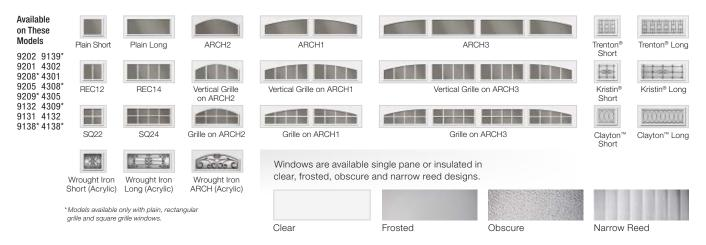
GL-GL-GL-GL Sections: 1, 2, 3, 4

WINDOW OPTIONS

Our windows add natural light to your garage while adding curb appeal to your home. All Clopay window frames are UV-protected and are color matched to our prefinished door colors. Window frames screw in from the inside for easy glass replacement or to change designs.

CONTEMPORARY/ARCHITECTURAL SERIES WINDOWS

These windows are from Clopay's Contemporary/Architectural Series, featuring a larger viewing area and are available on select models and heights. Short windows are 19-1/2" × 16" and long windows are 42" × 16".



DECORATIVE INSERT SERIES WINDOWS

UV-protected cellular plastic insert designs snap into either the inside or outside of the window frame for easy cleaning or to change designs. Windows are offered in single strength, double strength, acrylic, obscure or insulated glass. Short windows are 19-1/2" × 12" and long windows are 40-1/2" × 12".



[†]Shown with clear glass.

JDT Garage Door Service 602-703-9582 info@jdtgaragedoor.com



Visit clopay.com or call 1-800-2CLOPAY (800-225-6729) for more information on Clopay, America's Favorite Garage Doors. Follow us on

[‡]Sunset windows not available on Ultra-Grain® doors.

Additional charges for optional glass apply.

Acrylic windows require special cleaning. Never use products that contain ammonia or petroleum products to clean acrylic. Please visit clopaydoor.com/acrylic for complete details.